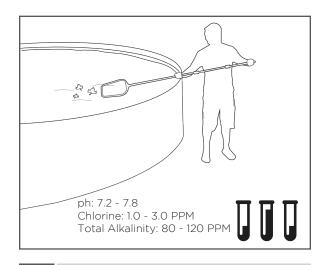
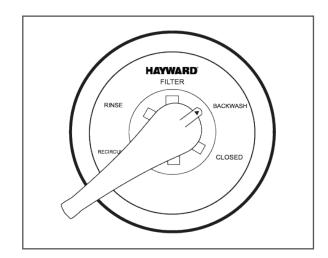
HAYWARD

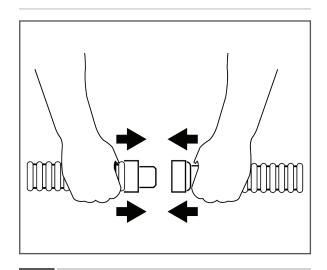






1 Clear Debris / Check Pool Chemicals

2 Clean Filter



Wanda the Whale® Model

+2

2nd

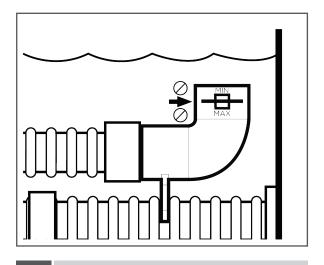
3B Determine Hose Length

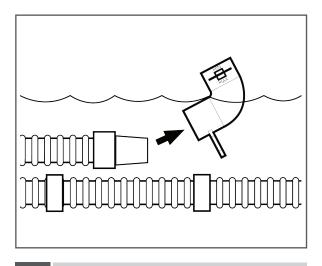
Install in Skimmer / Hayward Vac Lock®

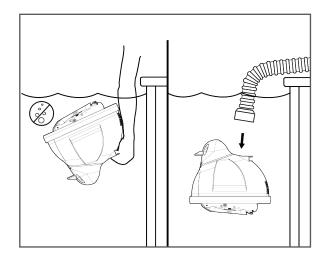
Connect Hose Sections



Continued From Front



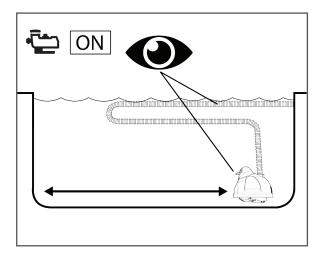




5 Inspect Flow Gauge and Adjust as Required

6 Remove Flow Gauge

7 Connect Hose Cuff



Turn Pump On

Hayward Pool Products 400 Connell Drive, Suite 6100, Berkeley Heights, NJ 07069 908.351.5400 • Hayward.com